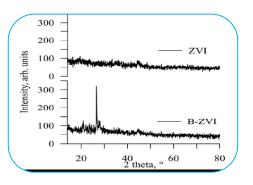




ISSN: 2249-894X IMPACT FACTOR: 5.7631 (UIF) UGC APPROVED JOURNAL NO. 48514 VOLUME - 8 | ISSUE - 8 | MAY - 2019



KINETIC STUDIES OF SORPTION OF CR (VI) ON BENTONITE AT DIFFERENT PARAMETER

Ajmat Ali¹, Priyanka Rathore¹, Dhanesh Singh² and Saroj Kumar

- ¹Department of Chemistry, M. G. Govt. Arts and Sc. College Kharsia (C.G.) INDIA.
- ²Department of Chemistry, K. Govt. Arts and Sc. College Raigarh (C.G.) INDIA.

ABSTRACT:

During investigation of the Sorption power of Bentonite clay for removal of Cr (VI) ions at different concentration, pH, Time and temperature from wastewater take place during investigate factor such as the concentration of Cr (VI) ion, adsorbent, fixed shaking speed, time, temperature and pH of solution on sorption process. Study sorption process interpreted to be Langmuir's pseudo second order kinetic equation, Langmuir's adsorption isotherm and

thermodynamic studies. Finally concluded that Bentonite was found to be more influence and usable for removal of Cr (VI) ion at wastewater.

KEYWORDS: Kinetic Studies, Thermodynamic Studies, Equilibrium Studies, Effective clay, Toxic Chromium ion.

INTRODUCTION:

The environmental pollution many heavy metal are responsible because heavy metal more toxic and carcinogenic. These are effect of plant speed germination, root and shoot length and other effect Hexavalent chromium sources rocks, animals, plants soils and industrial dusts and gases. **Jindal** steel power Limited raigarh Chhattisgarh and Monet steel power Limited Patrapali Chhattisgarh raigarh this industry in involve the use of Cr (VI) ion because it is the steel production. Electro plating energy power limited because

this industries protrude Cr (VI) ion occurs into our environment. Two most stable oxidation state of Chromium metal existing in Hexavalent and Trivalent in aqueous solution Cr (VI) is very toxic, carcinogenic and mutagenic nature. In the human body maximum quantity exist for Cr (VI) as more than 33µ/person.

The simple methods of Hexavalent chromium ions remove from aqueous solution are precipitation method, ion exchange methods. electro dialysis method, coagulation method and sorption method. chromium Hexavalent ions generally exists in the tape water as chromate ion (CrO₄²⁻) and dichromate (Cr₂O₇²⁻) and it is not precipitate easily precipitation, ion exchange, electro dialysis

method. A man all the methods described above the adsorption methods is specially preferred as an advance technique for the treatment of wastewater due to its high efficiency, easy handling less expensive. In this work adsorption Bentonite are uses in the removal of Cr (VI) from wastewater.

The project of the present study to the effect of concentration of Cr⁶⁺ ion adsorption on Bentonite clay at constant pH (2.0) constant temperature (30°C) and constant particle size. Parameter calculated the adsorption kinetic studv. equilibrium thermodynamic parameters and find out effect of adsorbent dose initial and and final concentration on the adsorption of Cr6+ to investigate the experimental data of adsorption

through Langmuir's pseudo second order kinetic equation, Langmuir's adsorption isotherm and thermodynamic to investigate adsorption preparation of Cr⁶⁺ and discus it.

REGARDED REAGENT & METHODS

All chemical used our investigation of analytical reagent (A.R.) or laboratory reagent (L.R.) greed. Potassium Dichromate (99.5%) and sulphuric acid (98%w/w) supplied by molly chem. Limited Mumbai by help of Javed trading raigarh (C.G.), product code 17120, distilled water used in preparation of Bentonite supplied by titan biotech ltd. Bhiwadi.

Adsorbent analysis: - The particle size and surface area analysis for the adsorption Bentonite clenched recorded (table-1) element analysis for Bentonite uses evaluated IIT Bombay.

Constituent	Wt (%)	
SiO ₂	47.68	4
Al_2O_3	32.29	*
Fe ₂ O ₃	1.25	
MgO	0.31	
CaO	0.42	
Na ₂ O	0.23	
TiO ₂	2.11	

Table-1 percentage of Constituents element in Clay

APPARATUS AND INSTRUMENTATION

Water bath shaker was used to shaking heavy metal ion solution with adsorbent Bentonite a use 20 ml volume of heavy metal ion solution of a known initial and final concentration was mixed with 1g of Bentonite clay for different time (20, 40, 60, 80, 100, 120, 140, 160 min.) at fixed temperature, fixed pH and fixed speed. The pH value of the solution initial and final were measurement by digital pH meter (model No. 110 BNR) and conductivity measured by digital conduct meter (model No.160 BNR) and metal ion concentration was using colour developed measured by help of Digital photoelectric colorimeter (model No. 112 systronic).

Experimental process

Prepared 1000ppm Cr (VI) ion concentration stock solution of potassium dichromate using distillate water and several solutions with different initial concentration of potassium dichromate (50, 100, 150, 200, 250 ppm) are prepared. The required 2 pH was adjusts by drop wise addition of 0.1N sulphuric acid depending on the acidic of the solution. All experiment cored at 30°C by adding 1g adsorbent to different concentration (50, 100, 150, 200, 250 ppm) of 20 ml of dichromate solution and the sacking residence time was (20, 40, 60, 80, 100, 120, 140 and 160 minute) take 20ml of dichromate solution and 1g of Bentonite absorbent were than separated from the dichromate solution by using batman filter paper No. 40 and residual Cr⁶⁺ ion concentration in the solution than determine by colorimeter. These process repeated by different concentration of dichromate solution.

Adsorbent	Bentonite
Surface area	1198
Particle size	45μ

Table-2 surface area and particle size analysis of Bentonite

RESULT AND DISCUSSION

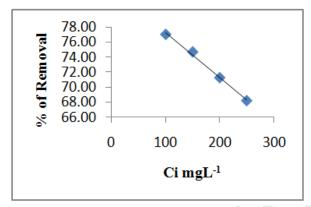
Characterisation of Bentonite: - Bentonite clay is a same basic element of the other clay but different chemical properties. Chemical composition of element in Bentonite obtained from XRF studies by help

of IIT Bombay are SiO_2 (47.68%) $Al_2O_3(32.29\%)$, $Fe_2O_3(1.25\%)$, CaO (0.42%) and $TiO_2(2.11\%)$ adsorption water molecule on the surface A peak around 1400-1600cm⁻¹ is attributed to presence as carbonate. some small peaks addition peaks and vibration in vibrational frequency indicates that of Cr^{6+} ion taken place on Bentonite surface.

Effect of initial Cr (VI) ion concentration

The initial concentration ion is a most important parameter in adsorption since a certain amount of adsorbent can absorbed a certain amount of Cr^{6+} metal ion. The removal of Cr^{6+} ion percentage was investigate by different concentration from $100~mgL^{-1}$ - $250~mgL^{-1}$ with $50~gL^{-1}$ adsorbent dose of Bentonite with the same condition illustrated in figure-1 and 2.

The result represent in fig-1 showed that the % of Cr $^{6+}$ ion adsorption was decreased with increase in initial concentration, the removal of Cr (VI) ion percentage decrease from 77.00% to 68.20%. But the actual amount of Cr $^{6+}$ ion adsorbed per unit mass of the adsorbent was increased from 1.56 mgg $^{-1}$ to 3.41 mgg $^{-1}$ with increase of Cr $^{6+}$ ion concentration in the test solution as illustrated in fig-2 at low.



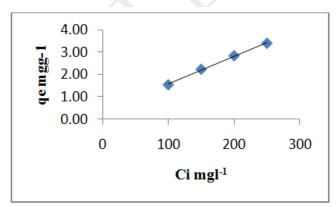


Fig-1: effect of initial conc. on Cr(VI) adsorption

Fig-2: effect of initial conc. on Cr(VI) adsorption

Effect of contact time

The result represent in fig-3 showed that the mgg^{-1} of Cr^{6+} ion adsorption on Bentonite was increased with increase in contact time at different initial concentration. Initially the rate of adsorption is fast slows the main reason more number of active particle are present in the Bentonite clay so adsorption is fast. Time increases number o active particle is decreases adsorption also decreases.

Effect of pH

Fig-4 represents effect of pH on adsorption. if pH increasing from 2.0 to 10.0 the absorption of Cr (VI) is decreases. Because increasing pH negative Cr (VI) ion absorption is difficult. The acidic medium association of negatively charged $HCrO_{4^-}$ and $Cr_2O_7^{2^-}$ resulting in high adsorption on strongly. Alkali mediums the adsorbent surface get deprotonated and become negatively charged. As a result adsorption of $HCrO_{4^-}$ and $Cr_2O_{7^{2^-}}$ decreases.

Effect of temperature

Temperature effected adsorption of Cr (VI) from west water temperature increasing from 303K to 313K processor to endothermic amount of adsorption is also increases from 1.56 mgg $^{-1}$ (78.00%) to 1.862 mgg $^{-1}$ (93.10%) to the rate constant of adsorption are increases from 1.49 X $^{-2}$, 3.40 X $^{-2}$ and 4.04 X $^{-2}$ per min at 303K, 313K and 323K are increase temperature with respect indicate the amount of adsorption increases. Indicate figure 5.

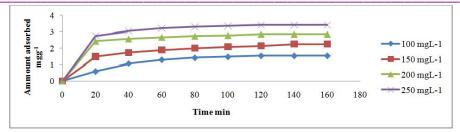


Figure- 3:- effect of contact time on adsorption of Cr (VI) on Bentonite

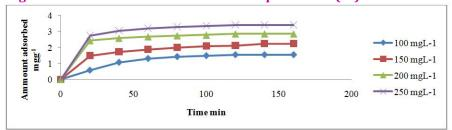


Figure- 4:- effect of pH on adsorption of Cr (VI) on Bentonite

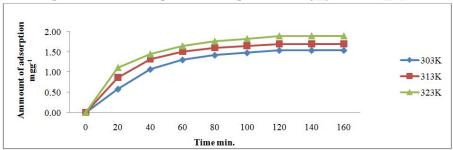


Figure-5:- effect of Temperature on adsorption of Cr (VI) on Bentonite

Kinetic studies

In order to clarify the adsorption kinetics, Lagergren's pseudo-first-order and pseudo-second-order kinetic equation will be applied to the experimental data the linearized form of the well known Lagergren equation for adsorption kinetic at different concentration is as below:-

$$Log(q_e-q_t) = log q_e - \frac{t.k_1}{2.303}$$

Where q_e and q are the amounts of the metals sorbent at equilibrium and time "t" respectively and k_1 is the rate constant of sorption. K_1 can be determined experimentally by plotting of log $(q_e$ - $q_t)$ versus t.

The Lagergren's pseudo-second-order kinetic equation is given as

$$\frac{t}{q} = \frac{1}{k_2 q_e^2} + \frac{t}{q_e}$$

Where k_2 is the rate constant of the second order equation, q the amount of adsorption after time t and q_e is the amount of adsorption at equilibrium k_2 can be determined experimentally by plotting of t/q versus t.

Equilibrium studies

Experimental equilibrium data obtained will be discussed using Langmuir adsorption isotherm which is as below-

$$\frac{C_e}{q_e} = \frac{1}{Q.b} + \frac{C_e}{Q}$$
 or

$$\frac{C_e}{q_e} = \frac{1}{Q} \cdot C_e + \frac{1}{Q \cdot b}$$
 or

$$y = mx + c$$

Where q_e is the amount of Cr (VI) ion adsorbed per gram of the adsorbent at equilibrium, C_e (mgL-1) is equilibrium concentration of Cr (VI) ion in the solution, Q and b are Langmuir constant indicating the sorption capacity and sorption energy respectively.fig-8 is indicate relation C_e/q_e Vs C_e . The structure is linear indicate the follow of Langmuir isotherm. Slope and intercept of the straight line obtained give the value of Q and b respectively.

Thermodynamic process

In order of determine the thermodynamic feasibility and the thermal effect of the adsorption. The Gibb's free energy (ΔG^0), the entropy (ΔS^0) and the enthalpy (ΔH^0) will be calculated for study different temperature from 303K to 313K using following equation

$$K_c = \frac{Cs}{Ce}$$
, $\Delta G^0 = -RT \ln K_c$, $\Delta G^0 = \Delta H^0 - T\Delta S^0$

$$\Delta H^0 - T\Delta S^0 = -RT ln K_c$$

$$\Delta H^0 - T\Delta S^0 = -2.303RT Log K_c$$

$$\text{Log K}_{c} = \frac{\Delta S^{0}}{2.303 \text{R}} - \frac{\Delta H^{0}}{2.303 \text{RT}}$$

Were Cs is the equilibrium concentration of adsorbent in mgL-1, Ce is equilibrium concentration of adsorbate in solution in mgL-1 and Kc is the equilibrium constant. ΔG^0 has been calculated from the above equation. Plot graph between logKc verses $\frac{1}{T}$ gives strait line. Slope and intercept of this line give the value of ΔH^0 and ΔS^0 . Figure 12 give various graphs between logKc verses $\frac{1}{T}$ and show in fig-10. The value of ΔH^0 and ΔS^0 . All value listed table -4.

Table-3
Adsorption isotherm constant for adsorption of Cr (VI) ion on Bentonite clay

Langmuir isotherm result				Lagergren first order			Lagergren second order				
Temp.	R^2	Q	b	Conc.	K_1	q _{cal}	q _{exp}	R^2	K_2	q _{cal}	R^2
(K)				mgL ⁻¹	min ⁻¹	mgg ⁻¹	mgg ⁻¹		g/mg/min	mgg ⁻¹	
				100	3.45 X 10 ⁻²	1.888	1.54	0.999	1.49 X 10 ⁻²	1.919	0.983
303	0.998	5.59	1.85 X 10 ⁻²	150	1.84 X 10 ⁻²	1.074	2.24	0.999	2.56 X 10 ⁻²	2.451	0.997
313	0.988	6.62	2.06 X 10 ⁻²	200	2.07 X 10 ⁻²	1.535	2.85	0.999	6.08 X 10 ⁻²	2.958	0.999
323	0.980	7.94	4.29 X 10 ⁻²	250	2.99 X 10 ⁻²	1.208	3.41	0.999	4.52 X 10 ⁻²	3.558	0.999

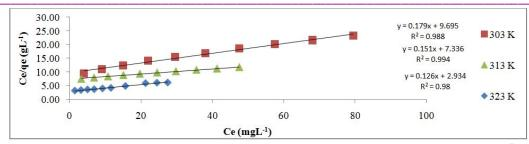


Fig 7:- Lagergren's adsorption isotherm for the adsorption of Cr (VI) ion on Bentonite

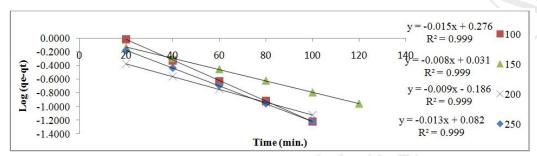


Fig:-8 Lagergren's pseudo first-order kinetic adsorption of Cr (VI) ion on Bentonite

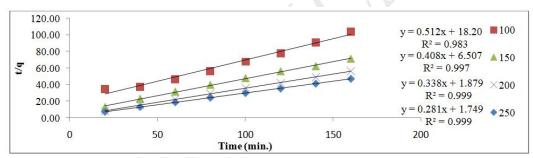
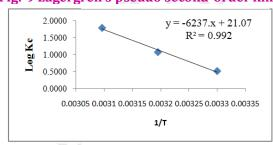


Fig:-9 Lagergren's pseudo second-order kinetic adsorption of Cr (VI) ion on Bentonite



Temp.	ΔG^0	$\Delta \mathbf{H^0}$	ΔS^0	E _a kJ/mol
K	kJ/mol	kJ/mol	J/mol	
303	-3.044			
313	-6.49	119.420	48.52	61.749
323	-11.12			
		I.		

Table-4 Thermodynamic study for adsorption of Cr (VI) ion on Bentonite

CONCLUSION

In the different parameter best evidence the initial concentration of Cr (VI) ion effect of adsorption on Bentonite clay are best adsorbent under specific condition.

Experimental equilibrium data Cr (VI) ion effect of pH, initial concentration, temperature and contact Time are best evidence by Langmuir adsorption isotherm, Lagergren first and pseudo second order tare equation thermodynamic parameter also favour the adsorption.

ACKNOWLEDGEMENT

The authors are thankful to Dr. R. P. Dubey, Vice-Chancellor Dr. C.V. Raman University Bilaspur (C.G.), and Sri. G. Shukla Registrar Dr. C.V. Raman University Bilaspur (C.G.), Dr. A.K. Shrivastava Principal K. Govt. Arts and Sc. College Raigarh (C.G.) for providing Research facilities and co-operation to carry out the work. One of the authors is thankful to Dr. Saroj Kumar Govt. College Pusaur Dist. Raigarh (C.G.). For his co-operation and constant encouragement and we are thankful to SAIF, IIT Bombay for analysis of Clay.

REFERENCES

- 1. Singh Dhanesh and Singh A. (2012), Chitosan for the removal of chromium from waste water. I. Res. J. Environment Sci. 1(3), 55-57.
- 2. Kumar Sujata, Singh D., Upadhyay M., Mishra A.K. and Kumar S. (2014), A study on removal of Cd (II) from aqueous solution by adsorption on red mud, Res. J. Chem. Sci. 4(4), 44-53.
- 3. Kumar Sujata, Singh D., Upadhyay M., Mishra A.K. and Kumar S. (2014), Red mud as a Low Cost Adsorption to removal Cu (II) ion from aqueous solution, I. J. Chem. Studies 1(6), 1-9.
- 4. Kumar Sujata, Singh D., Kumar S. (2014), Red Mud as low cost adsorption for Zn (II) ion kinetic, thermodynamic and equilibrium study, American I. J. R. In formal, applied and natural Sci. 6(1), 45-50.
- 5. Kumar Sujata, Singh D., Upadhyay M., Mishra A.K. and Kumar S. (2014), Red mud as Adsorption to removal Lead (II) from aqueous solution, Res. J. Recent Sci. 3(7), 18-27.
- 6. Singh V. N., Singh I.S and Singh N. (1984), Removal of Cu(II) from aqueous solution by Clay, Indian journal of technology 22(2), 22-27.
- 7. Vishwakarma P.P. and Singh V.N. (1984), Removal of Ni(II) by China Clay, Asian environmental 11(3), 49-64.
- 8. Gotoh T., Matsushima K. and Kikuchi K. (2004). Preparation of alginate Chitosan hybrid gel beads and adsorption of divalent metal ion chemosphere 5(1), 135-140.
- 9. Singh Dhanesh and Rawat N.S. (1995), Sorption of Pb(II) by Bituminous coal, I. J. Chem. Technol., 2, 49-50.
- 10. Singh D., Rawat N.S. (1994), Bituminous coal for the removal f Cd rich water, Indian J. Chem. Technol. 1, 266-270.
- 11. Ahmad A. et al. (2009), Removal of Cu(II) and Pb(II) ion from aqueous solution by adsorption onto Sawdust of migrant wood, Desalination 247(3), 636-646.
- 12. Ahmad I., Attar S.J. and Parande M.G. (2012), removal of Hexavalent chromium Cr (VI) from industrial wastewater by using biomass adsorption. I. J. Advanced engineering Research and studies, 1(2) 92-94.
- 13. Arivoli S. And Hema M. (2007), Comparative study on the adsorption kinetic and thermodynamic of dyes onto acid activated low cost carbon, Int. J. Phys. Sci. 2, 10-17.
- 14. Das B. and Monda N.K. (2011), Calcareous soil a new adsorption to removal lead from aqueous solution equilibrium, kinetic and thermodynamic study, universal J. of Environmental Res. And tech. 1(4), 515-530.
- Devaprasath P.M., Solomon J. S. and Thomas B.V. (2007), Removal of Cr(VI) from aqueous solution using natural plant material, J of Applied Sciences in Environmental Sanitation, 2(3), 77-83
- 16. Gaikwad R.W. and Gupta D.V. (2008), Review on removal of heavy metal from acid mine drainage, applied ecology and environmental research, 6(3), 81-98.
- 17. Mohammad Al-amber (2012), Removal of Fe(III) from model solution using Jordanian natural zesolite, Asian J. of chemistry, 19(5), 3493-3501.
- 18. Ranjana , Singh D. and Narendra S.R. (1993), Adsorption of Zn(II) By Fly ash in aqueous media, Indian journal of Environment Health 35, 262.
- 19. Seyed M.H. and Morteza H. (2012), Characteristic of coal fly ash for the removal of Cr(VI) ions from aqueous solution. Advances in biomedical Eng. 6, 6.

- 20. Singh Dhanesh and Rawat N.S. (1995), sorption of Cu(II) by bituminous coal. Ind. J. Chem. Technol. 2. 49-50
- 21. Singh B.K. and Rawat N.S. (1994), Comparative adsorption kinetic studies of phenolic compound on fly ash and impregnated fly ash, J. Che. Tech. Biotechnology 61, 57-65.
- 22. Yadav Rakesh Kumar and Augur M.R., (2015) "Analytical monitoring of some physico-chemical parameters of open aquatic system in Takhatpur Town" Indian Streams Research Journal Vol.5 (2)
- 23. Yadav Rakesh Kumar and Augur M.R., (2015) "Analysis of water quality using physico-chemical parameters of Manihari river in Takhatpur, Bilaspur District, Chhattisgarh", Golden Research Thoughts Volume 4 (8)
- 24. Yadav Rakesh Kumar and Augur M.R., (2015) "Assessment of Trace Metals in Groundwater Sources Used for Drinking Purposes in Takhatpur Region" J. Chem. & Chem. Sci. Vol.5 (2), 79-84.
- 25. Yadav Rakesh Kumar and Augur M.R., (2018) "Pre-Monsoon Statistical Analysis of Physicochemical Parameters and Trace Metal in Ground Water of Takhatpur, Bilaspur District Chhattisgarh, India". Journal of Ultra Chemistry, Vol.14 (2), 69-75.
- 26. Yadav Rakesh Kumar and Augur M.R., (2018) "Post-Monsoon Season Selected Physicochemical parameters& Trace metals for testing of Ground water of Takhatpur Area, Bilaspur, Chhattisgarh, India". International Research Journal of Natural and Applied Sciences Vol. 5(2), 62-69.
- 27. Yadav Rakesh Kumar and Augur M.R., (2018) "Monsoon Seasons Water Quality Status of Ground Water System in Takhatpur, Bilaspur District, Chhattisgarh, India". Rasayan journal of Chemistry Vol. 11 (2), 537-543.
- 28. Yadav Rakesh Kumar and Augur M.R., (2018). Post-Monsoon Season Physicochemical parameters for testing of Ground water in Takhatpur Area, Bilaspur Chhattisgarh, India. Bharat journal of Science Technology and Humanity Vol. 4(1), 1-6