

REVIEW OF RESEARCH

IMPACT FACTOR : 5.7631(UIF)

UGC APPROVED JOURNAL NO. 48514




VOLUME - 8 | ISSUE - 5 | FEBRUARY - 2019

ATTITUDE OF B.ED. STUDENTS OF MATHEMATICS ABOUT LEARNING DESIGN

Samiul Biswas Asst. Prof. of Education College, Domkol, Murshidabad.

ABSTRACT:

A learning design is creating an environment for leaning by structuring content and creating activities that engage students and facilitate meaningful learning. Also critical to the concept of learning design is acknowledging that it supports the process of learning rather than the process of teaching. The purpose of this study was to examine theattitude of B.Ed. students of Mathematics about Learning Design. For this purposethe investigator has constructed a Questionnaire on "Learning Design on



ISSN: 2249-894X

Triangle" containing three dimensions for B.Ed. III semester students to collect the data. The researcher selected one private B.Ed. College (Education College) in Murshidabad district from urban areas. The questioners were supplied to 10 students (5 boys & 5 girls). In this present study, the investigator has followed the Normative Survey design of ex-post facto type. There is no significant difference of the mean scores of B.Ed. students attitude after prepare Learning Design of Triangle towards understanding, entry level behaviour and learning strategies development due to gender variation.

KEYWORDS : Learning Design, Normative Survey, Ex-post facto, Urban Areas.

INTRODUCTION:

In the late 1990s and early 2000s the concept of learning design arrived in the literature. The concept teaching and the concept of learning design emerged at the same time.

"The description of teaching learning process that takes place in a unit of learning (eg. A course, a lesson or any other designed learning event)."

A learning design is creating an environment for leaning by structuring content and creating activities that engage students and facilitate meaningful learning. Also critical to the concept of learning design is acknowledging that it supports the process of learning rather than the process of teaching. Skilled learning designers are not the subject matter experts, but collaborate with the experts o create environment where students can participate in rich, meaningful learning experiences.

Learning Design is also explained as "a systematic process that is employed to develop education and training programs in a consistent and reliable fashion" (*Reiser& Dempsey,* 2007).

Learning Design is important because it describes and implements learning activities based on different pedagogies including group work and collaborative learning.

It also helps to coordinate multiple learners and multiple roles within a multi learner model. On the other hand it also supports single learner activities.

Learning Design further coordinates the use of learning contents with collaboration services. It supports multiple delivery models including mixed mode learning or blended learning.Transfer of learning designs between systems can enable by it. The learning design and materials can be reused. The most importance part of learning design is that it is directly link learning goals to activities.

In B.Ed. training course learning design may help to link educational materials with real world situation. Thus this concept are brought to life and made them immediately relevant. Case studies and simple anecdotes from instructor or subject matter experts may go a long way towards promoting improved learner understanding and recall.

| The | The cognitive | Verbs |
|----------------|----------------|---|
| Knowledge | process | |
| dimension | dimension | |
| Factual | A – | Tell, List, Describe, Write, State, Name, Identify, Recall, Define, |
| Knowledge | Remembering | Recognize, Select. |
| | В – | Restate, Find out more information |
| | Remembering | |
| | В — | Explain, Discuss, Distinguish, Compare, Relate, Generalize, |
| Conceptual | Understanding | Summarize, Covert, Classify. |
| Knowledge | B – Applying | Solve, Show, Use, Illustrate, Complete, Choose, Interpret, Put |
| | | together, Change, Apply, Produce, Calculate, Manipulate, Put into |
| | | practice |
| | B – Analysis | Analyze, Separate, Distinguish, Compare, Categorize, Sub-divide. |
| | C – | List, Describe, Mention, Select, Choose |
| | Remembering | |
| | C – | Relate, Find cause and effect, Select appropriate procedure. |
| Drocodural | Understanding | |
| Procedural | C – Applying | Examine suitability of process, apply new techniques, modify |
| Knowledge | | techniques |
| | C – Analysis | Contrast, Investigate, Separate, Take apart, Sub-divide |
| | C – Evaluation | Judge, Justify, Verify, Decide. |
| | C – Create | Predict, Hypothesis. |
| Meta-cognitive | D – Evaluation | Criticise, Value, Weigh. |

Fig-1: Conceptual Framework of Learning Design (Revised Bloom's Taxonomy model)

OBJECTIVE:

- i) To examine the B.Ed. students attitude after prepareLearning Design of Triangle due to gender variation.
- ii) To find out theB.Ed. students attitude after prepareLearning Design of Triangle towards understanding, entry level behaviour and learning strategies development due to gender variation.

Hypotheses:

 H_{01} : There is no significant difference of the mean scores of B.Ed. students attitude after prepareLearning Design of Triangle due to gender variation.

 H_{02} : There is no significant difference of the mean scores of B.Ed. students attitude after prepareLearning Design of Triangle towards understanding development due to gender variation.

 H_{03} : There is no significant difference of the mean scores of B.Ed. students attitude after prepareLearning Design of Triangle towards entry level behaviour development due to gender variation.

 H_{04} : There is no significant difference of the mean scores of B.Ed. students attitude after prepareLearning Design of Triangle towards learning strategies development due to gender variation.

Delimitation of the Problem:

- Sample: The sample was selected from one Private B.Ed. College (Education College).
- Number of Candidate: 10 B.Ed. students of Mathematics (5 boys & 5 girls).
- Learning Design: Here the researcher follows the Revised Bloom's Taxonomy model. During the 3 month teaching internships the B.Ed. students are prepared the learning design of Triangle for class VIII of different sections in different schools.
- Area: Domkol, Murshidabad.
- Area of Content: 3 point likert's scale of 20 statements containing Learning Goals, Entry Level Behaviour, and Learning Strategies dimensions.
- Class: B.Ed. III semester students.

Methodology:

It is a Descriptive method i.e normative survey method of investigation. It is ex-post facto type as the current status of phenomena what exists at present has been considered.

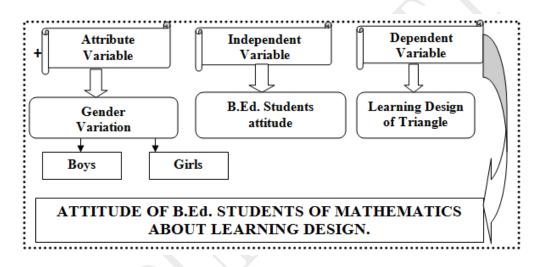


Fig-1: Schematic Design

The present study is conducted upon the B.Ed. students in Mathematics of West Bengal from the district Murshidabad, taking one institution under the WBUTTEPA. Simple Random Method collected for the study. The researcher selected one B.Ed. College [Education College, Domkol] in Murshidabad district. The questioners were supplied to 10 B.Ed. Students in Mathematics (5 boys & 5 girls).

Tool:

For this purpose the investigator has constructed a self developed *Questionnaire on* Learning Design of Trianglecontaining Learning Goals, Entry Level Behaviour, Learning Strategies dimensions. There are threeopinions indicators i.e. agree, neutral and disagree.

| SI. No. | Dimension Name | Item No. |
|---------|-----------------------|----------|
| 1 | Learning Goals | 1-10 |
| 2 | Entry Level Behaviour | 11-15 |
| 3 | Learning Strategies | 16-20 |

Blue Print of the Question Paper

Validity of the test:

Content Validity– This Questionnaire was sent to 3 resource persons and requested them to make some suggestion about the Test Item. After consulting the opinion and suggestion of the resource person, the researcher compares those opinions and modified the test item according to their suggestion. The researcher finally selected 20 items out of 35 items according to the resource person opinion; the test was then making to final form.

Reliability of the test:

Reliability was calculate in Split-half method in which the attitude scale was broken into two parts and the correlation of these halves was computed upon the scores obtained from the respondents on single administration of the tool. From the split-half test reliability, reliability of the whole scale was further estimated by the Spearman Brown formula. The reliability of the attitude scale was found to be 0.632 which is highly significant at 0.05 level.

Scoring Key:

In scoring Procedure, in case of positive items 3,2,1 for A, N, Dand negative items 1,2,3 for A,N,D.

| Nature of Questions | Item No. | Total No. |
|---------------------|---------------------------------------|-----------|
| Positive | 1,2,3,5,9,11,12,13,14,15,17,18,19,20. | 14 |
| Negative | 4,6,7,8,10,16. | 6 |

Data Analysis:

Table-1 Independent Samples Test

| | Levene's Equality of | Test f Variar | for nces | t-test for Equality of Means | | | | | | | | |
|--------|-------------------------------|------------------|-------------|------------------------------|---|----------|-----|--------------------------|----------|--------|--|--|
| | | F | Sig. | t | | Sig. (2- | | Std. Error Difference | Differer | of the | | |
| Design | Equal variances assumed | .020 | .890 | 632 | 8 | .545 | 600 | .949 | -2.788 | 1.588 | | |

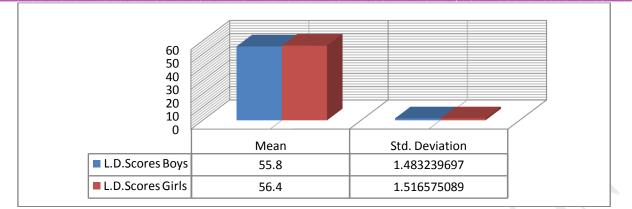


Fig-2: Bar-diagram showing the mean scores of B.Ed. students attitude after prepare Learning Design of Triangle due to gender variation.

| | Levene's Test for Equality of Variances | | | | t-test for Equality of Means | | | | | | |
|---------------|--|------|-------|------|------------------------------|---------------------|------------------------|------------------------------|---|-------|--|
| | | F | Sig. | t | df | Sig. (2- tailed) | Mean Differenc e | Std. Error Differenc e | 95% Confidence Interval of the Difference Lower Upper | | |
| Understanding | Equal variances assumed | .000 | 1.000 | .756 | 8 | .471 | .400 | .529 | 820 | 1.620 | |

Table-2 Independent Samples Test

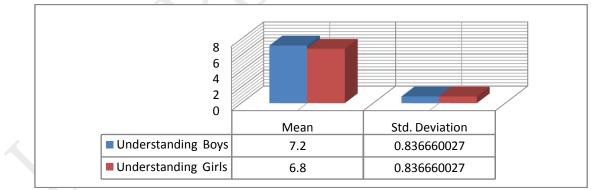


Fig-3:Bar-diagram showing the mean scores of B.Ed. students attitude after prepare Learning Design of Triangle towards understanding development due to gender variation.

ATTITUDE OF B.ED. STUDENTS OF MATHEMATICS ABOUT LEARNING DESIGN

| independent Samples Test | | | | | | | | | | | | | |
|--------------------------|--|------|-------|------|----|------------------------------|------------------------|------------------------------|---|--------|--|--|--|
| | Levene's Test for Equality of Variances t | | | | | t-test for Equality of Means | | | | | | | |
| | | F | Sig. | t | df | Sig. (2- tailed) | Mean Differenc e | Std. Error Differenc e | 95% Confide Interval Differer Lower | of the | | | |
| Entry Level Behaviour | Equal variance s assumed | .000 | 1.000 | .000 | 8 | 1.000 | .000 | .529 | -1.220 | 1.220 | | | |



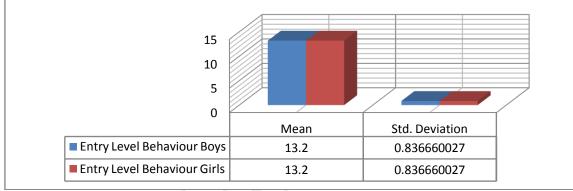


Fig-4:Bar-diagram showing the mean scores of B.Ed. students attitude after prepare Learning Design of Triangle towards entry level behaviour development due to gender variation.

Table-4 Independent Samples Test

| | Levene's Equality o | Test of Varia | | t-test for Equality of Means | | | | | | | | |
|------------|-------------------------------|------------------|-------|------------------------------|---|------|-------------------|----------------------------|---|-------|--|--|
| | | | | | | | Mean Differenc | Std. Error Differenc | 95% Confidence Interval of th Difference | | | |
| | | F | Sig. | t | | | e | e | Lower | Upper | | |
| Strategies | Equal variances assumed | .000 | 1.000 | .577 | 8 | .580 | .200 | .346 | 599 | .999 | | |

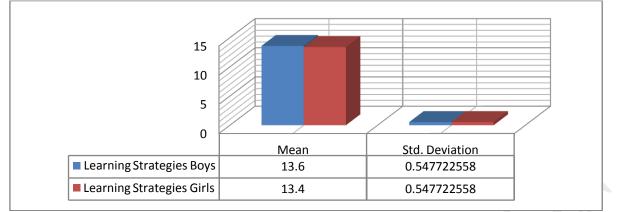


Fig-5:Bar-diagram showing the mean scores of B.Ed. students attitude after prepare Learning Design of Triangle towards learning strategies development due to gender variation.

DISCUSSION:

For Null Hypothesis 1 was tested at statistical significance level of 0.05 and the results showed that at df = 8, p = 0.545 which is greater than 0.05. Therefore Null Hypothesis 1 is accepted.

- For Null Hypothesis 2 was tested at statistical significance level of 0.05 and the results showed that at df = 8, p = 0.471 which is greater than 0.05. Therefore Hypothesis 2 is accepted.
- For Null Hypothesis 3 was tested at statistical significance level of 0.05 and the results showed that at df = 8, p = 1.000 which is greater than 0.05. Therefore Hypothesis 3 is accepted.

For Null Hypothesis 4 was tested at statistical significance level of 0.05 and the results showed that at df = 149, p = 0.580 which is greater than 0.05. Therefore Hypothesis 4 is accepted.

FINDING:

- There is no significant difference of the mean scores of B.Ed. students attitude after prepare Learning Design of Triangle due to gender variation.
- There is no significant difference of the mean scores of B.Ed. students attitude after prepare Learning Design of Triangle towards understanding development due to gender variation.
- There is no significant difference of the mean scores of B.Ed. students attitude after prepare Learning Design of Triangle towards entry level behaviour development due to gender variation.
- There is no significant difference of the mean scores of B.Ed. students attitude after prepare Learning Design of Triangle towards learning strategies development due to gender variation.

CONCLUSION:

From the above discussion the researcher finds o significant difference of the mean scores of B.Ed. students attitude after prepare Learning Design of Triangle due to gender variation and no significant difference of the mean scores of B.Ed. students attitude after prepare Learning Design of Triangle towards understanding, entry level behaviour and learning strategies development due to gender variation. There is a positive attitude of teachers educators after prepare the learning design. And they are also happy to teach with the help of learning design. During preparing learning design, the teacher educators prepare for their next lesson.

REFERENCES:

- Aggarwal S.M., (2000) "Teaching of Modern Mathematics", Dhanpat Rai Publishing Co. New Delhi,
- Aggarwal S.M. and Aggarwal J.C., (1970) "Modern Mathematics", oxford and IBN Publishing Co. (Indian Edition), New Delhi,
- Aggarwal J.C., (1970) "Teaching Mathematics in Secondary School Level", oxford and IBN Publishing Co.

(Indian Edition), New Delhi,

- Garrett H.E., (1979) "Statistics in Psychology and Education", Vakils, Fiffer and simon's Ltd, hague Buildings, 9 Sport Road, Ballard Estate Bombay 400038,
- James.A.(2008) "Technique of Teaching Mathematics" NeelKamal Publications PVT. LTD. New Delhi.
- Nag, S. & Nag, S. (2016) "Pedagogy of Life Science Teaching" Rita Publication, Kolkata 700 009.