

REVIEW OF RESEARCH

UGC APPROVED JOURNAL NO. 48514

ISSN: 2249-894X



VOLUME - 7 | ISSUE - 8 | MAY - 2018

STUDIES OF THE EFFECTS OF MICROPLASTICS ON AQUATIC ORGANISMS

IMPACT FACTOR : 5.2331(UIF)

Shashi Kant Labh Research Scholar, L.N.M.U. Darbhanga.



ABSTRACT

Pollution of oceanic environments by plastics under 5 mm in size, which are named microplastics (MPs), is getting progressively genuine, and look into on the ecotoxicity of MPs is required. In this examination, we expected to introduce answers for the issue of MPs through an audit of the ebb and flow condition of research on the meaning of MPs, use, spillage, harmfulness, and local and abroad dissemination of plastics.

KEY WORDS: *Microplastics*, *Toxicants*, *Aquatic*, *Environment*, *Fish*, *Marine Health*.

INTRODUCTION

The concentrated utilization of plastics and subsidiaries during the only remaining century has expanded the pollution of creature living spaces. The breakdown of these essential plastics in the earth results in microplastics (MP), little pieces of plastic commonly <1–5 mm in size. Aside from the potential negative impacts of the MPs fundamentally, it is commonly accepted that microplastics may expand the introduction of marine sea-going living beings to synthetic concoctions related with the plastics. What's more, to improve the exhibition of plastics, added substances are included during make. Moreover, they are dynamic in engrossing different contaminants and be utilized as vectors of exceptionally and well-documented determined contaminants. At long last, these little MPs are handily ingested by creatures and influence their physiology and conduct. In this manner, amphibian living beings are persistently presented to these MPs, and related contaminants, and could experience the ill effects of its tainting yet in addition bring them into the food chain.¹

Plastics garbage are brought into the seas, through modern creation and as anthropogenic waste. Bigger plastics breakdown into nanoplastics (NP) and microplastics (MP) by means of enduring. Benthic creatures, for example, suspension-taking care of bivalves, are presented to NP and MP toxins in beach front waters. MP additionally are equipped for adsorbing disintegrated poisons in the surface waters and moving them to benthic living beings when ingested. Studies have demonstrated that NP and MP contrarily influence marine creatures on an organ and cell level. In spite of the potential for presentation and toxicological impacts, the take-up, amassing, and depuration of NP and MP by bivalves is to a great extent unexplored.³

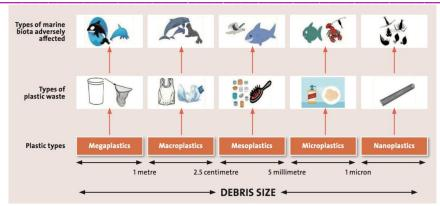
Microplastics can be named essential or auxiliary, contingent upon the way in which they are delivered. Essential MPs are little plastic particles discharged legitimately into nature through for example household and mechanical effluents, spills and sewage release or in a roundabout way (for example by means of run-off). The scope of essential MP molecule types incorporate parts (Rummel et al., 2016), filaments (Rummel et al., 2016), pellets (Nobre et al., 2015), film (Kang et al., 2015; Lusher et al., 2015) and circles (Li et al., 2016). Circles are much of the time related with pharmaceutical and beauty care products enterprises (Zitko and Hanlon, 1991; Patel et al., 2009). Auxiliary MPs are framed because of progressive

debasement/discontinuity of bigger plastic particles effectively present in nature, due to for example UV radiation (photograph oxidation), mechanical change (for example waves scraped area) and natural corruption by microorganisms (Browne et al., 2007; Andrady and Neal, 2009; Cole et al., 2011). Microplastics in the earth can be additionally corrupted/divided to create nanoplastics (1–100 · nm), which, when contrasted with different types of plastic litter, have to a great extent obscure destinies and toxicological properties (Koelmans et al., 2015; da Costa et al., 2016).

The measure of MPs in the oceanic condition keeps on expanding, to some degree because of continuous increments in the creation of plastics, with a complete worldwide creation of 335• M• ton in 2016 (Plastics Europe, 2017). There are various qualities (for example protection from erosion, low warm and electrical conductivity, strength, capacity to ship different materials and low creation cost) that make plastics reasonable for use in a wide assortment of uses, from development to medication (Bockhorn et al., 1999). These equivalent qualities featured above make the nearness of plastics in the earth hazardous. Moreover, plastics may fuse extra synthetic concoctions during produce (Andrady and Neal, 2009; Fries et al., 2013) which are added to bless them with explicit trademark yet which might be poisonous whenever ingested. Synthetic concoctions may likewise be fused/adsorbed by plastics in the earth (Zarfl and Matthies, 2010; Velzeboer et al., 2014). Microplastic particles have an enormous surface territory to volume proportion which gives a high affiliation potential to ecological contaminants including polycyclic sweet-smelling hydrocarbons (PAHs) (Rios et al., 2007) or metals (Betts, 2008; Ashton et al., 2010).

There are a wide scope of plastic polymers which are created and discharged to nature. In Europe, polyethylene (PE) contained 28%, polypropylene (PP) 19%, polyvinylchloride (PVC) 10% and polystyrene 7% of absolute creation (Plastics Europe, 2017). Distinctive plastic polymers have a wide scope of densities (from 16 to 2200 \cdot kg \cdot m-3; Nizzetto et al., 2016) which impacts MP conduct in the amphibian condition. Besides, MPs are found in a wide scope of shapes (for example circles, fiber, film, unpredictable). Contrasts fit as a fiddle and thickness cause MPs to scatter differently in various compartments of the amphibian condition (water surface, water section and dregs) and impact their accessibility to life forms at various trophic levels as well as possessing various natural surroundings (Betts, 2008; Thompson et al., 2009; Cole et al., 2011).

For instance, pelagic creatures, for example, phytoplankton (Long et al., 2015) and little scavangers (for example zooplankton) (Desforges et al., 2015) are bound to experience less thick, coasting MPs while benthic life forms including amphipods (Thompson et al., 2004), polychaete worms (Mathalon and Hill, 2014), tubifex worms (Hurley et al., 2017), molluscs (Brillant and MacDonald, 2002; Browne et al., 2008) and echinoderms (Hart, 1991; Graham and Thompson, 2009) are bound to experience MPs that are more thick than water. Both benthic (de Sá et al., 2015) and pelagic (Rummel et al., 2016) fish may ingest MPs legitimately, or in a roundabout way (for example expend them in prey). Flying creatures (Herzke et al., 2016) and vertebrates (Fossi et al., 2012) benefiting from sea-going life forms or living in amphibian conditions are additionally known to ingest MPs. Microplastics are found in practically all marine and freshwater conditions and have been recognized in secured and remote territories (Claessens et al., 2013) making their potential poisonous impacts a worldwide problem.⁴



Diagrammatic representation of different types of plastics and their effect on marine organisms

SOURCES OF MICROPLASTICS

Microplastics (for example PE circles) are utilized in close to home consideration items, for example, toothpaste, facial and peeling creams, despite the fact that numerous buyers don't know about this. At times, these MPs have supplanted regular materials, for example, seeds, shells or ground pumice fixings. For the most part, they are not sifted during wastewater treatment and are normally discharged straightforwardly into the ocean or other water bodies, for example, lakes and streams. Microplastics are likewise found in engineered materials: wastewaters from washing manufactured garments, for example, shirts, contain more than 100 fibres per liter of water. By and large, about 1900 MP filaments can be discharged in a solitary machine wash. Comparative strands have been seen in wastewater profluent and ooze close to enormous urban centres.⁸

Plastic pellets are the crude material of plastic items. They are ordinarily round or barrel shaped fit as a fiddle and millimeters in distance across. Furthermore, pellets are utilized in different modern applications, including as elements of printing inks, paints splash, infusion moldings and abrasives. An extent of MPs utilized in these modern applications enters nature. The improvement in the administration of tasks where plastic pellets are utilized could be a reasonable method to keep them from entering the environment.⁹

Optional microplastics are shaped when bigger plastic things are separated. The rate at which fracture happens is exceptionally reliant on natural conditions, particularly temperature and the measure of UV light accessible. Plastic flotsam and jetsam can enter the sea straightforwardly or can arrive at it through other water bodies or the air. The way to halting plastic 'sea garbage' is to keep such waste from entering nature in any case. Clearly, bigger articles are simpler to distinguish and control than littler items. About portion of the total populace lives inside 100 km of the coast, with an expanding populace around there. It is in this manner almost certain that the measure of plastic waste entering the sea from land-based sources will increment if huge changes are not made in the waste administration on land.⁹

The nearness of these unsafe plastic sections in the biological system (earthly and amphibian) is because of various anthropogenic exercises which incorporate household, mechanical and waterfront exercises. The presentation of microplastics in the amphibian environment is basically a result of the residential overflow which contain microbeads and microplastic pieces (utilized in corrective and other shopper items) and furthermore from the discontinuity of the huge plastic waste. The plastic assembling enterprises discharge plastics as pellets and tar powders delivered from air-blasting14 which at last pollute the sea-going condition. Additionally the waterfront exercises which incorporate angling rehearses, water the travel industry exercises and marine enterprises are the wellsprings of microplastic contamination in the marine ecosystem.⁵

Microplastics once entered in the marine territory are presented to various physic-substance procedures, for example, biofouling and draining or fuse of auxiliary contaminations. Microplastics have

various shapes, size and thickness, and as indicated by these highlights, plastic parts have disseminated in various compartments of the marine biological system (at long last settle down to benthos) and are accessible for the marine biota.⁶

The pelagic marine biota which comprises of tiny fishes and scavangers are presented to low thickness microplastics though benthic life forms, for example, polychaete and tubifex worms, amphipods and mollusks are known to experience with thick microplastics16. The settling pace of microplastics through the water section fluctuates relying upon various factors, for example, polymer type, biofouling and surface science of the particles. In the greater part of the examinations, microplastics have been identified in benthic situations and residue. Benthic condition is one of the noteworthy taking care of environments for a scope of marine biota. Late investigations have indicated that marine benthic biota ingest microplastics which is available in the ocean as microbeads and microfibers.⁷

A Comparison Of Microplastic Contamination Characteristics Among Marine Invertebrates Inhabiting In Urban, Rural, And Aquaculture Areas

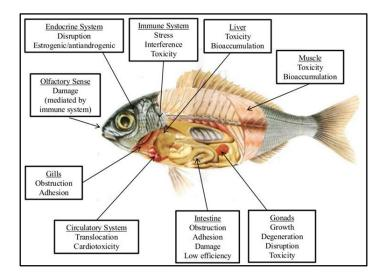
Microplastics have become a worldwide ecological concern as a result of their far reaching nearness in waterfront zones, the vast sea, and polar districts. Microplastics in nature begin from an assortment of land-and ocean based sources. Local modern and human exercises may influence the plenitude and tainting attributes of microplastics in their general condition, which might be reflected to marine species living in its water body and move through their food web. This examination explored the sullying attributes of microplastics in abiotic grids, for example, seawater and silt, and biotic networks, for example, clam, mussel, and lugworm in urban, aquafarm, and country territories. In abiotic networks, diverse polymer organization of microplastic was found among three districts. High decent variety was found from urban zone, suggesting various wellsprings of microplastic here. Polystyrene was generally rich in aquafarm region, reflecting admirably the wide utilization of extended polystyrene floats. In country territory, polypropylene is generally bounteous, likely related with the wide utilization of polypropylene rope in angling action. Microplastic organizations in marine spineless creatures followed well those in abiotic lattices. This outcome infers that the collection profile of microplastics by marine spineless creatures reflects territorial human activities.²

Effects On Marine Fish

The collection of microplastic waste could influence the working of marine biological systems. Be that as it may, the instruments by which these impacts will be showed have not been recognized. Effects on biota and marine natural quality are all around reported, with harm for the worldwide economy evaluated to be in the scope of \$13 billion every year.

Negative impacts remember ensnarement for plastic wires or nets, or to ingestion, which has been accounted for in benthic spineless creatures, winged creatures, fish, well evolved creatures and turtles. This is particularly valid for eggs, incipient organisms and hatchlings of sea-going creatures, which are especially powerless against water-borne toxins attributable to their constrained capacity to direct their inside condition. Specifically, the early life phases of fishes are exposed to solid choice powers, driven by high paces of predator-induced mortality. Thus, it has been accounted for that there is an away from between regions with elevated levels of microplastics contamination and the taking care of grounds of blade whales in the Mediterranean Sea, which could imply that balance whales are exposed to a significant level of presentation to MPs ingestion during taking care of in the regions. The bioaccumulation of MPs and the substances which they could convey appear to be an expanding issue because of MPs which has been recognized from little fish species to the highest point of food web.

The ingestion of the MPs can impact marine creatures in various manners. It can influence to the resistant framework, both synthetically (brought about by the substances that MPs may contain, ingest or discharge, which might be poisonous) and truly hindering the stomach related organs and keeping the creatures from taking care of. Nature and conduct could likewise be influenced.



Immune System

Associations between plastic microparticles and amphibian life forms have been accounted for, and a few ongoing investigations have tended with the impacts of nanoplastic material on various living beings and their wellbeing status. This examination proposes that nanoplastics can enter various life forms and may cooperate with the safe framework.

In fish, cell intrinsic insusceptibility effectors go about as one of the principal organ safeguards against different operators, which makes these effectors the conceivable objective for collaboration with nanoplastic particles. Neutrophil initiation is basic for the host barriers, and their capacity is an important instrument to evaluate the wellbeing status of people and creature populaces. Thus, fish neutrophils can extravasate, move chemotactically, degranulate, discharge neutrophil extracellular snares and phagocytize particulate issue, for example, microscopic organisms. Speculations existed about the cooperations between MPs or nanoplastics and the neutrophils as of not long ago, it has been accounted for that polystyrene and polycarbonate nanoplastic can go about as stressors to the natural safe reaction of fish. In this way, nanoplastic might meddle with natural insusceptible reactions in fish populaces by changing organismal protection systems.

Moreover, plastic sections found in the marine living space have been appeared to ingest POPs, so impacts on the safe framework might be brought about by molecule harmfulness, plastic-associated synthetics and consumed natural synthetics.

Disrupting Effects

Proof focuses to the potential job of microplastics as vectors of compound contaminations, either utilized as added substances during polymer combination, or adsorbed straightforwardly from seawater. The hydrophobicity of natural xenobiotics and the surfaces of polymers encourage the adsorption of the synthetic concoctions on MPs at fixations with requests of extent higher than those generally identified in seawater.

A few of these plastic-associated synthetic substances have been connected to endocrine-disrupting impacts in fish. Styrene, a monomer of a few plastic sorts including polystyrene, elastic and acrylonitrile–butadiene–styrene, and bisphenol-A a monomer of polycarbonate, can disturb the endocrine framework work, as referenced previously. What's more, there is proof that UV stabilizers, phthalates and nonylphenol, added substances to plastic, are estrogenic as well as antiandrogenic . Moreover, synthetic compounds verifiably known to advance antagonistic impacts in the endocrine framework capacities, including

overwhelming metals, organochlorine pesticides and oil hydrocarbons , have been discovered connected to plastic flotsam and jetsam around the globe.

The ingestion of plastic trash has been archived in fish, which may present a 'mixed drink' of endocrine-disrupting synthetic compounds. Fundamentally higher convergences of a few polybrominated diphenyl ethers, for example, polychlorinated biphenyl congener (PCB#28) and the polycyclic sweet-smelling hydrocarbon chrysene, have been recorded in Japanese medaka (Oryziaslatipes) presented to polyethylene that had been conveyed in the marine condition contrasted with fish presented to a virgin polyethylene and a control treatment.

Fish are helpful as delicate pointers of endocrine-disrupting synthetic concoctions in sea-going living spaces, as presentation can bring about changes in gonadal development, gonadal degeneration, sex-specific quality protein and intersex enlistment. At long last, late research indicated that ingestion of plastic garbage at ecologically pertinent fixations may adjust the endocrine framework work in grown-ups, where the nearness of unusual germ cell expansion watched might be identified with plastic. In this regard, ovary structure protein 1 (OSP1) quality has been proposed as an appropriate pointer of the beginning periods of intersex advancement and recommended to be a more delicate early-warning signal than histopathological perception.

Physiological

It has been appeared in different marine living beings that ingestion of MPs happens in creatures with various taking care of techniques and may adversely impact both the taking care of action and healthy benefit, particularly in species which can't fluctuate their food source. Various examinations have highlighted the impediment and harm of stomach related tracts or even creatures starving to death brought about by stomachs loaded up with plastic. What's more, MP ingestion by marine biota has been distinguished in benthic fish species, and distinctive measured plastic things were recognized in the stomachs of three enormous pelagic fish in the Mediterranean Sea.

In an investigation made in Spanish waterfront waters and which establishes the primary report of MPs ingestion by demersal angles, red mullets (Mullusbarbatus) from Barcelona introduced the most noteworthy bounty of microplastics, trailed by dogfish (Scyliorhinuscanicula) from the Cantabrian coast and the Gulf of Cadiz, though dogfish from the Galician coast introduced the least levels. In concurrence with past investigations, the distinguished MPs were generally filaments (71%), and the most regular shading was dark (51%).

Due to their little size, MPs might be ingested by marine living beings, paying little mind to their taking care of components, and may enter their circulatory framework and collect in various sorts of tissues, as has been demonstrated in lab tests. These announced information, alongside the way that MPs fill in as dispersal vectors for intrusive species and the harmful and bioaccumulative substances bound to the plastics, along with the examination that shows that MPs may be able to enter and spread however the marine food web, propose grave natural ramifications of microplastics over the food web.

Behaviour

Conduct is a significant determinant for basic parameters, for example, overall health, development, generation and endurance. During the existence pattern of fish, a basic point is the beginning period of advancement. Endurance depends, by and large, on the limit of the creature to sidestep predators. An intrinsic capacity to distinguish and act in like manner is in this way fundamental.

In such manner, it has been recommend that olfactory sense in fish hatchlings could endure harm interceded by an immunological reaction delivered by the poison from microplastics. Lönnstedt and Eklöv found that not exclusively was critical conduct, for example, movement and taking care of, influenced by microplastics, yet that natural reactions to olfactory danger prompts were additionally debilitated. Such lost predator evasion conduct significantly expanded predator-induced death paces of hatchlings. At long last,

endurance of fishes could be truly influenced by the nearness of MPs, with their critical effect on the existence pattern of the fish.¹

Toxicity of Microplastics

Investigations on freshwater creatures with Hyalellaazteca introduction to polypropylene fiber and polyethylene particles demonstrated that microplastics can influence the stomach related capacity of living beings, diminishing development and propagation. Tests additionally found that the poisonousness of microplastic strands is more noteworthy than that of microplastic particles, which might be identified with the more drawn out term of fiber in the intestinal tract. Also, the collection of microplastic particles in zebrafish (Daniorerio) and nematode (Caenorhabditiselegans) can cause intestinal harm, including breaking of villi and parting of enterocytes. Furthermore, nematodes presented to 1 μ mmicroplastic particles had the most noteworthy death rate, which was higher than that uncovered particles size of 5 μ m, showing that the littler the microplastic molecule size, the more prominent the danger.

Hydra attenuata presentation to microplastics can essentially decrease the measure of food admission, and the level of decrease is adversely huge corresponded with the microplasticfixation . In the investigation of the introduction impact of freshwater invertebrate Gammaruspulex , we found that the measure of microplastics in adolescent example (normal all out length: 6–9 mm) was higher than that in grown-up test (normal all out length: 12–17 mm). After long haul introduction for over 48 days, the microplastics had no noteworthy impact on the endurance, advancement (shedding), digestion (glycogen, lipid stockpiling) and taking care of movement of G. pulex. This might be because of the living space of the G. pulex, adjusted to benefit from inedible materials. It additionally demonstrates that there are contrasts in the harmful impacts of microplastics among various species.

Nano-microplastics adsorbed on Chlorella and Scenedesmus structure physical blockages on light and air, which upset photosynthesis of green growth and advance the creation of receptive oxygen species. Within the sight of microplastics, the chlorophyll fixation and populace development pace of the Scenedesmusobliquus essentially diminished, showing potential interminable impacts.

Toxicity of Compound

Notwithstanding physical harm, microplastics can likewise discharge poisonous of substances (added substances) or join with different toxins in the water condition, making consolidated contamination oceanic living beings and harmful impacts. The examination on composite poisonousness, as microplastic itself, is engaged in marine creatures, and there are hardly any looks into on freshwater living beings. Flow concentrates in marine living beings have demonstrated that the momentary presentation of adolescents European seabass (Dicentrarchuslabrax) to consolidated microplastics and mercury contamination influences the swimming rate and obstruction time of the fish.

The finish of the normal goby (Pomatoschistusmicrops) presented to microplastics adsorbed pyrene demonstrated that the fish displayed more noteworthy pyrene metabolites amassing and adjusted mortality. Another examination on goby (P. microps) has demonstrated that cefalexin and microplastics both effectsly affect gobies, and when they exist together, they associate with one another. At 25°C the nearness of polyethylene plastic lessens the harmfulness of cephalexin. Microplastics that dilemma to PAHs have a critical capacity to move PAHs to uncovered mussels, and huge amassing of pyrene has likewise been seen in stomach related tissues. The investigation on the marine microalgae found that the microplastics didn't influence the copper-prompted harmfulness on Tetraselmischuii inside the discovery focus run (from 0.042 to 1.472 mg/l), conceivably in light of the fact that the microplastics themselves had no huge impact on T. chuii populace development.

Looks into on freshwater creatures show the consolidated contamination of microplastics and natural poisons can not just harm the liver cells of Japanese medaka (Oryziaslatipes), yet additionally influence the quality articulation of medaka fish from the hereditary level. The consolidated tainting of microplastics and phenanthrene can even influence the combination of proteins in Clariasgariepinus. For Daphnia magna, the poisonousness of microplastics adsorbing phenanthrene is higher than that of single microplastics. Within the sight of microplastics, Cr(VI) has a toxicological cooperation with microplastics, bringing about oxidative harm in the mid 0+ age bunch P. microps adolescents. Nonetheless, the effect on the goby in the two estuaries is fundamentally unique, which might be because of the enormous contrast in the biological system condition between the two estuaries.

Control Measure

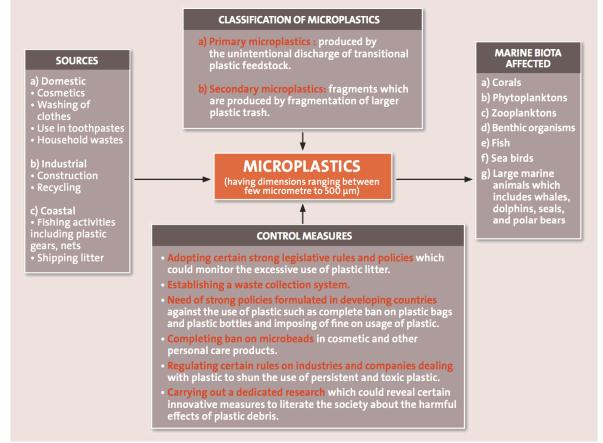
The overall record of plastic litter entering in the sea gyres was evaluated to be 4.8 to 12.7 million metric tons, and with the expanded utilization of plastic and its items, the aggregate sum of plastic litter accessible to marine environment is relied upon to increment generously before the finish of 202543. This significant issue was additionally brought up in the "sixteenth Global Meeting of the Regional Seas Conventions and Action Plans" which was held to educated countries with respect to overall danger of plastic contamination in the marine environment, and money related harm of roughly US\$13 billion every year to the marine biological system was estimated44. Considering this ongoing pattern of sea contamination by plastic litter, there is a squeezing need to complete some committed research which could assist with limiting plastic contamination and could clean extraordinary water bodies around the world.

Certain inventive measures ought to be taken by states to proficient the general public about the unsafe impacts of plastic flotsam and jetsam in the marine environment. It is fundamental to present certain solid administrative principles and arrangements which could screen the over the top utilization of plastic things, in any case the strength of biological system will decline in the coming range of time45. There ought to be an entrenched waste assortment framework which could check the assortment of waste containing plastic litter. Productive administration, reusing lastly condition amicable removal framework would help in making condition liberated from plastic.

Considerable arrangements are defined in creating nations against the utilization of plastic and its item, for example, complete prohibition on plastic packs and plastic containers and forcing fine on use of plastic46. In any case, tragically FMCGs are as yet utilizing plastic bundles for selling their items. There ought to be a finished restriction on microbeads in restorative and other individual consideration items, for example, toothpastes, face wash and shampoos. The waste administration plans, for example, EPR (broadened maker obligation) which advance the utilization of assembling bundling materials other than plastic for food and other refreshment bundling ought to be supported. Different crusades ought to be sorted out by different legislative and nongovernmental associations for the open cognizance against the toxic and interminable impacts of microplastic contamination. Aside from that, increasingly logical advancement ought to be urged which will encourage to deliver condition well disposed subordinates rather than plastic materials

STUDIES OF THE EFFECTS OF MICROPLASTICS ON AQUATIC ORGANISMS

VOLUME - 7 | ISSUE - 8 | MAY - 2018



Overall representation of sources and deleterious effects of microplastics on marine biota and control measures for this problem

CONCLUSION

The event and gathering of MPs in the sea-going condition is these days a certain reality. It is likewise irrefutable that an enormous number of life forms are presented to these particles and that this introduction may cause an assortment of impacts and undermine people of a wide range of animal types, the environments they live in and, eventually, people. The potential harmful impacts of MPs on sea-going biota have been perceived by mainstream researchers as shown by the expanding number of studies in the most recent years focussing principally on marine biota. Nonetheless, the impacts of MPs on freshwater life forms are considerably less notable.

REFERENCES

- Microplastics in Aquatic Environments and Their Toxicological Implications for Fish By Cristóbal Espinosa, M. Ángeles Esteban and Alberto Cuesta
- A comparison of microplastic contamination characteristics among marine invertebrates inhabiting in urban, rural, and aquaculture areas by Mi Jang (Korea Institute of Ocean Science & Technology (KIOST), South Korea), Sang Hee Hong (Korea Institute of Ocean Science & Technology (KIOST)), Won Joon Shim (Korea Institute of Ocean Science & Technology (KIOST)), GiMyung Han (Korea Institute of Ocean Science & Technology (KIOST)), You Na Cho (Korea Institute of Ocean Science & Technology (KIOST))
- 3. Ingestion, bioaccumulation and depuration of nano- and micro-plastic particles by marine bivalves by Kayla Mladinich (University of Connecticut- Avery Point, United States), Vena Haynes (University of

Connecticut- Avery Point), Bridget Holohan (University of Connecticut- Avery Point), J. Evan Ward (University of Connecticut- Avery Point)

- 4. Studies of the effects of microplastics on aquatic organisms: What do we know and where should we focus our efforts in the future? by LuísCarlosdeSáa ,MiguelOliveirabFranciscaRibeiroc ,Thiago Lopes Rocha,Martyn Norman Futter
- 5. MichielClaessens, Steven De Meester, Lieve Van Landuyt, Karen De Clerck and Colin R Janssen, Occurrence and distribution of microplastics in marine sediments along the Belgian coast, Marine Pollution Bulletin, DOI:10.1016/j.marpolbul.2011.06.030, 2011
- Shivika Sharma and SubhankarChatterjee, Microplastic pollution, a threat to marine ecosystem and human health: a short review, Environment Science and Pollution Research, DOI 10.1007/s11356-017-9910-8, 2017
- Winnie Courtene-Jones, Brian Quinn, Stefan F Gary, Andrew O M Mogg and Bhavani E Narayanaswamy, Microplastic pollution identified in deep-sea water and ingested by benthic invertebrates in theRockall Trough, North Atlantic Ocean, Environmental Pollution, DOI.org/10.1016/j.envpol.2017.08.026, 2017
- 8. Browne MA, Crump P, Niven SJ, Teuten EL, Tonkin A, Galloway T, et al. Accumulations of microplastic on shorelines worldwide: sources and sinks. Environ Sci Technol. 2011;45(21):9175–9179. doi:10.1021/es201811s
- 9. Li WC, Tse HF, Fok L. Plastic waste in the marine environment: a review of sources, occurrence and effects. Sci Total Environ. 2016;566:333–349. doi:10.1016/j.scitotenv.2016.05.084